TORNADO



THE MOST ROBUST WOOD EVAPORATOR IN THE INDUSTRY | 2 VERSIONS: WOOD AND WOOD PELLETS



HIGH-QUALITY D&G KNURLED CONNECTORS

AESTHETIC PAN AND ULTRA-STRONG D&G FOLD



FEATURES & EQUIPMENT

RIMIN INC.

- Environmentally friendly
- Air injection between 200°F and 400°F
- All around the periphery to increase combustion 20 % improvemeent on the boiling rate
- Save up to 20% on wood or wood pellets
- Possibility of switching from pellet to

wood in a few minutes (dual-energy model only)

1/1

I


- Double wall system that recovers heat from the combustion chamber and preheats the air injected into the furnace
- Return set and plumbing completely made of stainless steel
- Smoke stack and cover

- 1" rigid insulation panels in the sides of the evaporator
- 3 layers of factory-installed no. 8
 ceramic wool insulation throughout
 the evaporator
- Combustion chamber factory poured high-temperature reinforced concrete
- Preheated air temperature gauge
- Blower drive to control air flow






THE MOST ROBUST WOOD EVAPORATOR IN THE INDUSTRY | 2 VERSIONS: WOOD & WOOD AND WOOD PELLETS




ELECTRIC SAP ENTRY AND TRANSFER VALVES



BUTTERFLY VALVES





TRANSFER BOX WITH SEDIMENT TRAP

OTHER OPTIONS

- Full automation
- Insulated smoke stack
- Ferule connectors
- Wire tracks
- 110 volt electric outlet
- Smoke stack thermometer
- Syrup recovery tray

- Barometric damper (draft control) with adapter
- Automated flue pan power washer
- Stainless steel hood
- Single or dual function preheater
- LED hood lights

- Defoamer dispenser
- Modulating syrup controller
- Stainless steel 2 level catwalk and 1 step
- Wood pellet hopper and gear box